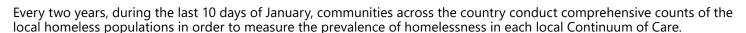
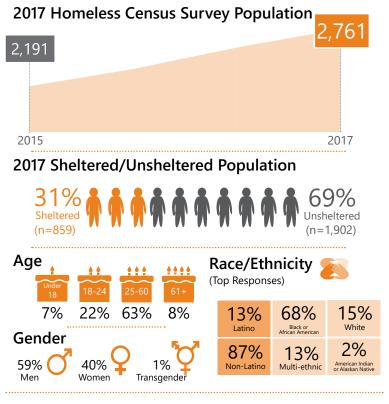
CITY OF OAKLAND **EVERYONE COUNTS** COUNT AND SURVEY



The 2017 Alameda County Point-in-Time Count was a community-wide effort conducted on January 30, 2017. In the weeks following the street count, a survey was administered across Alameda County. In the city of Oakland, 457 unsheltered and sheltered homeless individuals were surveyed, in order to profile their experience and characteristics.



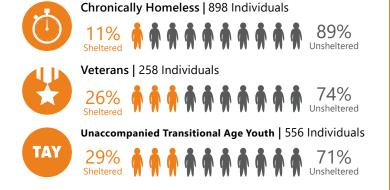
Residence Prior to Homelessness



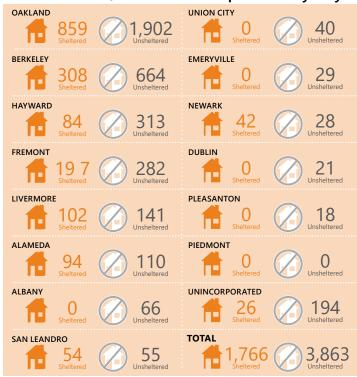
Length of Time in Alameda County

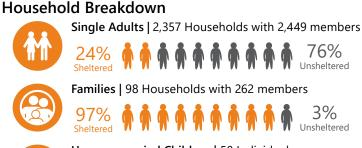
LESS THAN		5.0.45155	10 YEARS
1 YEAR	1-4 YEARS	5-9 YEARS	OR MORE
1270	14%	1270	02%

Subpopulations



2017 Sheltered/Unsheltered Population by City







Foster Care



respondents have been in the foster system.

Justice System Involvement

13% of respondents spent one or more nights in jail/prison/

juvenile hall in the past year.

Post K-12 Education

11% of respondents were currently enrolled in a vocational program or college.

Health Conditions



46%

problems



Psychiatric or

emotional conditions

Post-Traumatic Stress Disorder

PTSD



disability



Drug or alcohol abuse



brain injury

AIDS/HIV related

Disabling Conditions

Respondents reported the number of condtions that limited their ability to maintain work or housing. Many reported multiple conditions.

12% of survey respondents reported having two disabling conditions.

22% of survey respondents reported having three or more disabling conditions.

First Homelessness Episode



30% 70% Yes No

35% of those experiencing homelessness for the first time were homeless for one year or more

Age at First Episode of Homelessness

10%	19%	38%
₀₋₁₇	18-24	25-39
16%	16%	1%
40-49	50-64	65+

Primary Cause of Homelessness

(Top 6 Responses)

58%	14%	14%
Money	Personal	Mental Health
Issues	Relationships	Issues
12% Physical Health Issues	10% Substance Use Issues	6% Incarceration

Duration of

What Might **Have Prevented** Homelessness

(Top 4 Responses)



36%

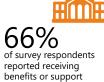
Not Interested in Housing

%



Only 1% of survey respondents said they were not interested in Independent, **Affordable Rental Housing** or Housing with Supportive Services.

Current Episode of Homelessness



Services and

Assistance

Services Currently Accessing

(Top 6 Responses)		
68%	49%	32%
Free	Emergency	Health
Meals	Shelter	Services
17%	16%	14%
Transitional	Drop-In	Mental Health
Housing	Center	Services

Reasons for Not Accessing Shelter Services (Top 6 Responses)

41% Bugs and germs	40% They are full	28% They are too crowded
18% There are too	16% Concerns for	14% They are too far
many rules	personal safety	away

*Subpopulation Definitions

Chronically Homeless

Veterans

inactive military reserves or the National Guard unless the person

Families

Unaccompanied Children

Children under the age

Age Youth

between the ages of 18 and 24 years

Oakland County will release a comprehensive report of The EveryOne Home 2017 Homeless Count and Survey in Summer 2017. For more information about EveryOne Home and effort to address homelessness in Alameda County please visit www.EveryOneHome.org

Source: Applied Survey Research. (2017). Alameda County Homeless Census & Survey. Watsonville, CA.